



Event Overview

■ **Title** (Korean) 바이오 코리아 2025 국제 컨벤션

(English) BIO KOREA 2025 International Convention

(Abbreviation) BIO KOREA 2025

■ **Duration** - Installation Period: May 5 (Mon) ~ May 6(Tue), 2025 - 2 days

- Exhibition Period: May 7 (Wed) ~ May 9(Fri), 2025 - 3 days

- Removal Period: May 9 (Fri), 2025, Night

Venue HALL C, COEX, Seoul

Hosted by Korea Health Industry Development Institute (KHIDI)

Chungcheongbuk-do (Chungbuk)

Organized by BIO KOREA Organizing Committee

Open Hours
 5.7 (Wed.)
 5.8 (Thu.)
 5.9 (Fri.)

 Open
 10:00
 10:00
 10:00

 Close
 17:00
 17:00
 16:00

Participation

target

Domestic and international biotech companies,

Pharmaceutical companies, Venture Capital, Embassies of each

country, Investment institutions, research institutions, etc.

Website www.biokorea.org

Inquiries
 BIO KOREA Organizing Committee

- Tel: 1661-0810(2) / Fax: 02-585-4334

- Email: exhibition@biokorea.org

Review of BIO KOREA 2024 Exhibition





Exhibition Participation GuideKey Schedule

Classification	Date	Time	Details
Submission of Documents	April 4 (Fri.)	-	Deadline to submit various application forms (X Refer to section on application documents)
Payment of Fees	April 4 (Fri.)	-	Deadline for balance payment of booth expense Deadline for payment of additional facility expense
	May 5 (Mon.)	08:00 ~ 20:00	Additional equipment construction (Standard Booth, Space Only)
Build-up Period/ Move-in Period	May 6 (Tue.)	08:00 ~ 13:00	Bring in exhibits and booth equipment construction
INOVO III I GIIGG		13:00 ~ 17:00	Distribution entry passes (name tags/badges) (At the exhibition information desk in front of BIO KOREA exhibition office)
		13:00 ~ 20:00	Bring in exhibits
	May 7 (Wed.)	08:00 ~ 10:00	Admission of Exhibitors
		10:00 ~ 17:00	Exhibit
	May 8 (Thu.)	08:00 ~ 10:00	Admission of Exhibitors
Exhibition Period		10:00 ~ 17:00	Exhibit
	May 9 (Fri.)	08:00 ~ 10:00	Admission of Exhibitors
		10:00 ~ 16:00	Exhibit
Removal of Exhibits & Dismantlement	May 9 (Fri.)	16:00 ~ 19:00	Remove all exhibits and dismantlement booth <u>× Vehicles allowed entrance into exhibit space until</u> 19:00

^{*}Closing times during the duration of the exhibition is subject to change.

*The opening hours during the equipment construction period is 08:00 ~ 20:00. If additional activities are required after 20:00, then an additional cost will be incurred and must receive advanced approval from the organizing committee.



Exhibition Participation GuideApplication Process and Benefits

Application Process

Step Applying Exhibition Booth (On-line)

Until Apri. 4 (Fri.), 2025

Step Deposit Payment (50% of Total amount)

Within thirty (30) days after Submitting booth application

Step After receiving the Bio Promo Code, Registration

Within a week after Paying deposit

Step Submitting Forms incl.

Directory

Until Apri. 4 (Fri.), 2025

Step Balance Payment

Until Apri. 4 (Fri.), 2025

Step Applying Business
Partnering and Fill-in
Company Profile (On-Line)

Within a week after Program registration

Period of Applying and Benefits

Classification	Application Period	Discount Rate	
Early-Bird	~Feb. 14 th , 2025	10% off	
Pre-registration	~Mar. 7 th , 2025	5% off	
Registration	~Apr. 4 th , 2025		
Consecutive years of participation	~Apr. 4 th , 2025	Additional 5% discount (BIO KOREA 2024 participants)	

- 1) Conference & Business Partnering Free registration
 - * 1~4 booths: All Pass 1EA, Conference Pass 2EA

 - Wer 9 booths: All Pass 3EA, Conference Pass 6EA
- 2) Providing domestic and international promotion of participating company technology, product through BIO KOREA official media
- 3) Providing promotion of participating company through domestic and international media promotion



Exhibition Participation GuideBooth Type and Participation Fee

Booth Type and Participation Fee

Classification		Amount (USD)	Exhibition area	Contents
Raw Space	3m 3m	USD 3,100	3m x 3m = 9m²	*Provide exhibition area 9m² only Participating company directly contacts construction company for booths installation *Construction Company must be register ed by COEX
Standard Booth	COMPANY NAME	USD 3,400	3m x 3m = 9m²	*Standard Booth provision details - System structure (3m * 3m * h3.5m) - Floor (Pytex) 1EA - System Information Desk 1EA - Folding Chair 1EA - Spotlight 3EA - Fabric Signage 1EA - Outlet 2 hole 1EA

- * Raw Space and Premium Booth can be applied for minimum 2 booths
- * The Host Organization will assign the exhibitor's booth location based on the organizer's internal criteria, taking into account factors such as booth size, sponsor participation, industry, and the nature of the exhibited products.

Provided Item List upon Booth Scale

Provided Items	^{9m2} (1 Booth)	18m2 (2 Booths)	^{27m2} (3 Booths)	36m2 (4 Booths)
System Stand (3m*3m*2.5m(h))	Y	Y	Y	Y
Floor (Pytex)	Y	Y	Υ	Y
System Information Desk	1EA	1EA	1EA	1EA
Folding Chair	1EA	1EA	1EA	1EA
Spotlight	3EA	6EA	9EA	12EA
Fabric Signage	1EA	2EA	3EA	4EA
Outlet 2 hole	1EA	1EA	1EA	2EA



Exhibition Participation Guide Payment and Cancellation

Period of Payment

Payment Amount	Payment Deadline		
Deposit Payment.(50% of Total Payment)	Within thirty (30) days from the submission of the contract		
Balanced Payment. (50% of Total Payment)	Until Apri. 4 (Fri.), 2025		

Payment Method (Bank transfer Only)

Name of Bank	National Agricultural cooperative Federation Chungcheongbuk-do sub-branch
Account No.	301-0083-4208-11
Swift code	NACFKRSEXXX
Beneficiary	BIO KOREA
Bank Address	82 Sang dang-ro Cheong juChungcheongbuk-do, Korea

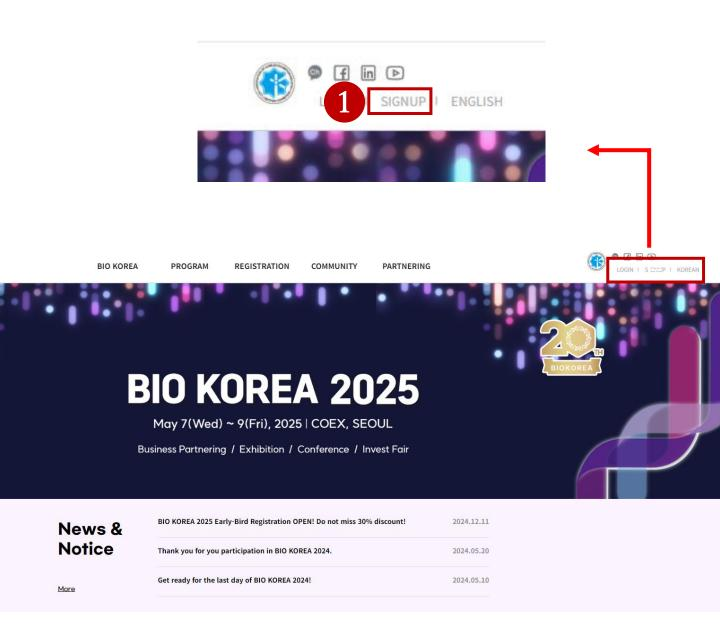
Cancellation Fee

Cancellation Date	Cancellation Fee
Until Mar. 7(Fri.), 2025	Payment of 50% of the Participation Fee
From Mar. 8(Sat.) to Apr. 4(Fri.), 2025	Payment of 80% of the Participation Fee
After Apr. 5(Sat.), 2025	Payment of 100% of the Participation Fee

- * Penalty is the amount including VAT, and tax invoice cannot be issued. (Value-added Tax Act 4-0-1)
- * The above panalty rule applies equally to the reduction of the initial application quantity.



Exhibition Participation Guide Sign-up Process



Sign-up Process

Go to BIO KOREA 2025 Website (www.biokorea.org)

Click SIGNUP Button



Sign-up Process

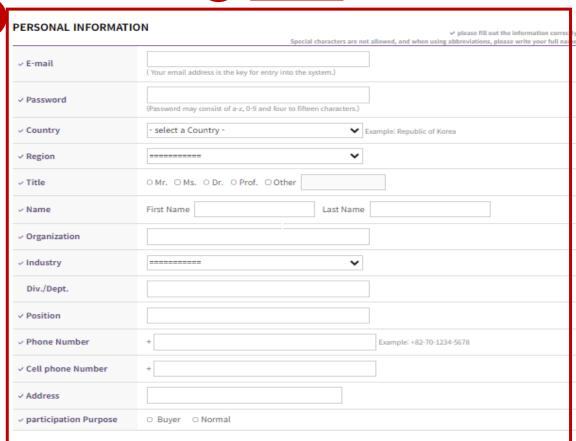
Privacy Policy

We, BIO KOREA, collect and use personal information for the following purposes described below.

- Collection and Use of Personal Information
- Personal information is data that can be used to identify or contact a single person.
- We do not use the personal information for any purpose that disclose such information to any third party without the consent of the participant.
- 2. What personal information we collect
- When you create an BIO KOREA ID, we may collect a variety of information, including your e-mail, password, country, gender, name, organization, phone number, and address information.
- 3. Duration of Retention and Use of Personal Information and Destruction
- As a general rule, the BIO KOREA retains and uses participant's personal information for the notified and agreed durations and once the purposes of collection and use of the personal information are achieved, it is without delay destroyed.
- The duration of retention / use of collected personal information will start from when the User Agreement is entered into (i.e., signing up
- * This is the minimum personal information necessary for BIO KOREA service provider. So you need you can use the services agreement.



■ I agree







Sign-up Process

- Check for Privacy Policy
- Fill Personal Information
- 3 Click the SAVE Button



Exhibition Participation Guide Applying Exhibition Booth method

BIO KOREA	PROGRAM 1	REGISTRATION	COMMUNITY	PARTNERING	
ABOUT History Sponsorship	Conference Business Parti Exhibition Invest Fair	Participants Exhibitor	News & Notice FAQ Contact us	Partnering Center	

BIO KOREA 2025

May 7(Wed) ~ 9(Fri), 2025 | COEX, SEOUL

Business Partnering / Exhibition / Conference / Invest Fair

News & Notice

More

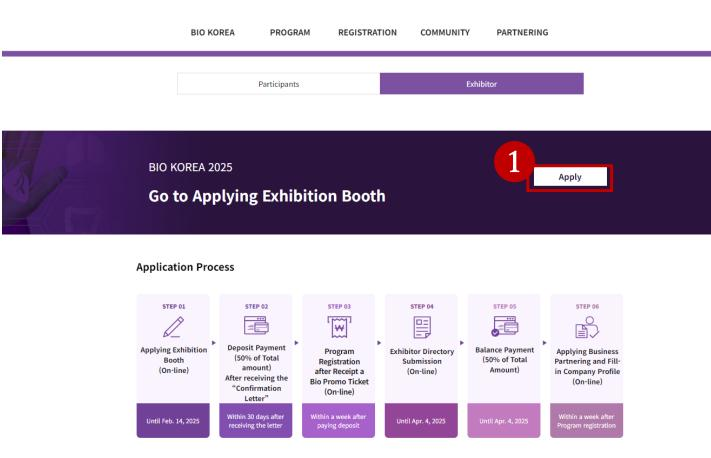
Thank you for you participation in BIO KOREA 2024.	2024.05.20
Get ready for the last day of BIO KOREA 2024!	2024.05.10
Get ready for the Day 2 lineup at BIO KOREA 2024!	2024.05.09

Go to BIO KOREA 2025 Website (www.biokorea.org)

- 1 Click on "Registration" from menu on the main page.
- 2 Click Participants from the sub-menu.



Exhibition Participation GuideApplying Exhibition Booth method



Applying Exhibition Booth

- Click the "Apply" button on the exhibition booth application page
 - * On this page, you can find detailed information about participating in the exhibition, including application process, benefits, costs, payments and cancellation fee



Exhibition Participation GuideApplying Exhibition Booth method

BIO KOREA	PROGRAM	REGISTRATION	COMMUNITY	PARINERING
		Login —		
1	BIO KOREA Lo E-mail Password Gave my E-mail	ogin	Login	
2		BIO KOREA Sign-u	р	
3	If you have forgotten your Password".	password, please enter your email a	ddress and click "Send Me New Send Me New Password	

Login Page

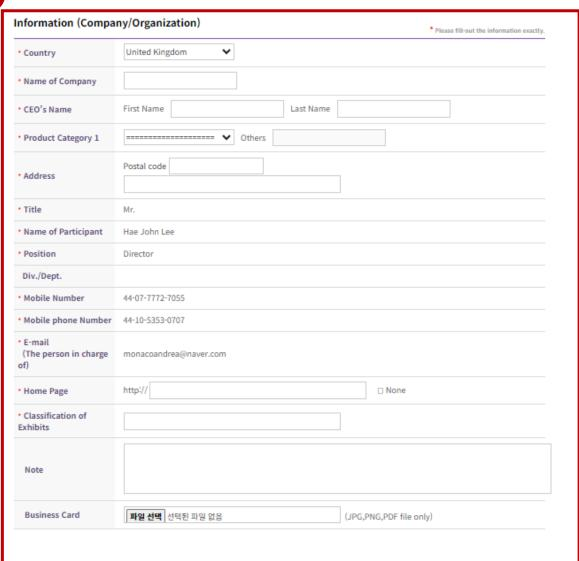
- If you have already registered on the BIO KOREA website, please. enter your email and password to log in.
- Click the BIO KOREA Sign-up button on the Login page.
 - * For the registration method, please refer to the [Participation Registration Guide].
- If you've forgotten your password, please enter the email address. that you signed up with to receive a temporary password.



Applying Exhibition Booth method

1

Applying Exhibition Booth

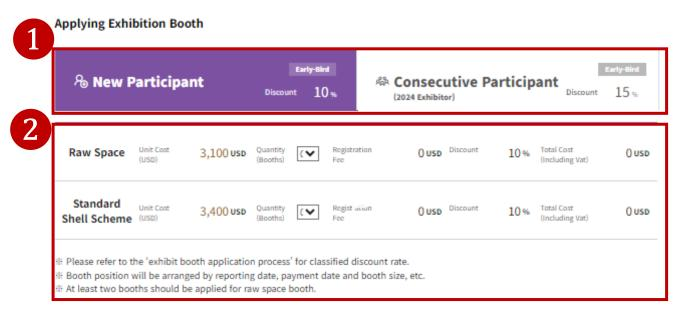


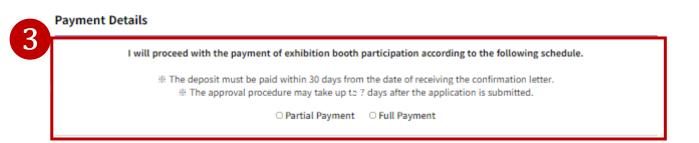
Applying Exhibition Booth

- 1 Fill out the Company information.
 - * Fields that are marked with asterisks are mandatory. Please enter all information accurately.
 - * Please input your full name instead of abbreviations.



Applying Exhibition Booth method





Select Participation and Exhibition booth Type

- Different discount rates apply depending on the type of exhibition participation.
- 2 Select the booth type and quantity to check the applied discount rate.
- Or lump sum payment.




Applying Exhibition Booth method

Agreement of the Participation Terms and Conditions



We accept the entry regulations and agreement conditions (recorded on reverse side) of 'BIO KOREA 2025 International Convention Exhibition', and also submit our business license and signed a application for participation and conclusion of a contract as noted above.

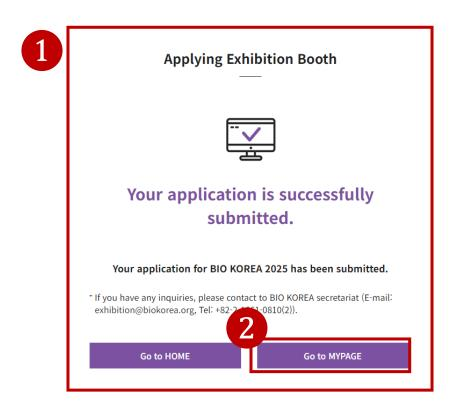


Agreement

- Please check the exhibition participation rules and agree to the terms and conditions.
- 2 Please check the "Apply for exhibition booth as above" button
- Please click the "Apply" button.



Applying Exhibition Booth method



Applying Completed

- 1 The applying for the exhibition booth has been completed.
- 2 You can check exhibition submission materials on My Page.



Applying Exhibition Booth method



Exhibition Application

Category State

Application for Exhibition booth Print

Invoice for Payment Download

Form 1. Entry Application

Form 2. Application for Use of Subsidiary Facilities (-April 4)

Form 3. Application for Use of Subsidiary Facilities (-April 4)

Form 4. Application for Participant Entry Passes (-April 4)

Form 5. Application for Participant Entry Passes (-April 4)

Form 8. Application to Move-in(Move-out) Heavy Materials (-April 4)

Form 9. Application to Move-in(Move-out) Dangerous Materials (-April 4)

Form 10. Application to Move-in(Move-out) Exhibition Products (-April 4)

Not Submitted

Form 11. Application for Office Furniture Rental (-April 4)

Card Payment

Not Submitted

Form 11. Application for Office Furniture Rental (-April 4)

Card Payment

Not Submitted

Applicant Forms

- You can download the exhibit application and invoice.
- 2 You can write and modify the materials to be submitted for exhibition participation on My Page.